#### **PRODUCT INFORMATION**

**Description** 12-24V ECE LED RHT High & Low Beam

Headlight with FP, DRL, Black Inner Bezel

 Height
 176.53 mm / 6.95 in

 Width
 176.53 mm / 6.95 in

 Depth
 99.82 mm / 3.93 in

**Shape** Round

Outer Lens Material Polycarbonate

Outer Lens ColorClearHousing MaterialAluminumHousing ColorGrayBezel ColorBlack

**Retrofits** 2D1 "PAR56" or 7" round headlights

Minimum Operating -40 °C / -40 °F

**Temperature** 

**Maximum Operating** 65 °C / 149 °F

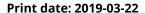
Temperature

**Connector or Wiring** 

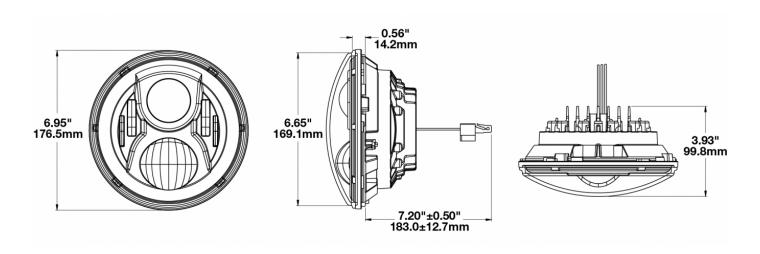
Mating ConnectorH4 AMP#172615-2Product Weight2.31 lbs / 1.05 kgsShipping Weight3.35 lbs / 1.52 kgs







#### PRODUCT DIMENSIONS



#### **ELECTRICAL SPECIFICATIONS**

Input Voltage 12-24 V Operating Voltage 9-32 V

**Transient Spike Protection** 150V Peak @ 1 HZ-100 Pulses

Black WireGroundYellow WireLow BeamWhite WireHigh BeamRed WireFront Position

Blue Wire DRL

 Current Draw
 4.2A @ 12V (High Beam)

 2.00A @ 12V (Low Beam)

 2.3A @ 24V (High Beam)

 1.10A @ 24V (Low Beam)

 1 60A @ 12V (DRL)

1.60A @ 12V (DRL) .80A @ 24V (DRL)

.16A @ 12V (Front Position) .10A @ 24V (Front Position)



#### REGULATORY STANDARDS COMPLIANCE







Buy America Standards ECE Reg 112 ECE Reg 87 ECE Reg 10 ECE Reg 7 Eco Friendly

#### PHOTOMETRIC SPECIFICATIONS

**Raw Lumen Output** 3,200 (High Beam); 1,770 (Low

Beam)

**Effective Lumen** 

Output

IEC IP67

1,260 (High Beam); 750 (Low Beam)

Candela Output 71,500 (High Beam) 35,003 (Low

Beam) 5000 K

Nominal LED Color

Temperature

Beam Pattern(s)

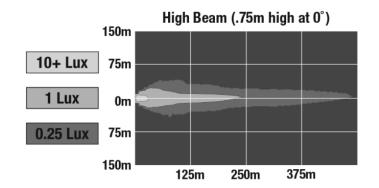
Forward Lighting - Daytime

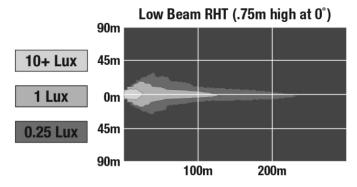
Running Light

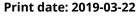
Forward Lighting - High Beam (ECE) Forward Lighting - Low Beam (ECE

Right Hand)

Signalization - Front Position







#### **APPLICATIONS**



















#### **ADDITIONAL INFORMATION**

#### This light has been updated with Dual Burn™ high beam optics.

This technology combines your high and low beam when turning on your high beam, providing the driver with both widespread visibility along with a powerful punch of light down the road.







**LOW BEAM** 

STANDARD HIGH BEAM

DUAL BURN™ HIGH BEAM

#### Installation:

Headlight must be securely mounted and properly aimed such that the beam pattern cut off line complies with all applicable regulations. If you are not familiar with the legal requirements for aiming your headlights, please see a professional service provider. We recommend that headlights are aimed with a headlight aiming system for proper alignment.

#### Fits the following vehicles:

1955-1983 Jeep CJ-5\*

1976-1986 Jeep CJ-7\*

1981-1985 Jeep CJ-8\*

1997-2006 Jeep Wrangler (TJ)

2007-2015 Jeep Wrangler 2-Door (JK)

2007-2015 Jeep Wrangler Unlimited 4-Door (JK)

#### **ECE-COMPLIANCE**

#### This light is ECE-compliant and is not for use on-road in the U.S.

<u>To be ECE-compliant</u> guarantees your lights are compliant in the European Union and in non-European countries that have adopted ECE Regulations for visibility, durability, and reliability.



<sup>\*</sup>Some modification of the bucket may be required

#### **ACCESSORIES**



#### <u>Part Number</u> <u>8000381</u>

H4/H4 Anti-Flicker Harness for J.W. Speaker LED headlights



### <u>Part Number</u> 3156351

Mounting Ring Kit for 7" Round (PAR56) Headlights



### Part Number 3156561

Panel Mount Bucket Assembly for 8700 Evolution & 8710 Series



#### Part Number 3266081

Jumper Harness H4/H13 for 8700 Evolution & 8710 Series



#### Part Number 8000311

Anti-Flicker Harness H4/H13 for 8700 Evolution Series Headlights



#### Part Number 8200411

Wire Harness H4 for 7" Round (PAR56) Headlights

#### **RELATED PRODUCTS**



**Part Number** 0552751

12-24V ECE LED LHT High & Low Beam Headlight with FP, DRL, Black Inner Bezel



**Part Number** 0553311

12-24V ECE LED LHT High & Low Beam Headlight with FP, DRL, Chrome Inner Bezel



**Part Number** 0553321

12-24V ECE LED RHT High & Low Beam Headlight with FP, DRL, with Black Inner Bezel Chrome Inner Bezel



**Part Number** 0554941

12-24V DOT LED High & Low Beam Headlight



**Part Number** 0554961

12-24V DOT LED High & Low Beam Headlight with Chrome Inner Bezel



**Part Number** 0554981

12-24V DOT LED High & Low Beam Headlight with Black Inner Bezel & Mounting Ring



**Part Number** 0554991

12-24V DOT LED High & Low Beam Headlight with Chrome Inner Bezel & Mounting Ring



**Part Number** 0556281

12-24V DOT LED High & Low Beam Heated Headlight with Black Inner Bezel

