# 20LED

## BLACKTIPS



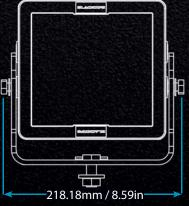
#### **Specifications**

Raw Lumens:	17,600
Effective Lumens:	11,270
Current Draw:	5.83 Amps @ 24V DC
Wattage:	140W
Weight:	4.5kg / 9.92lb
Bolt Size:	M12
Colour Temp:	5,700 Kelvin
Input Voltage:	11 - 56VDC
LED Type:	Cree XP-L
Wattage per LED:	7W
IP Rating:	IP69K
Dust Proof & Water Submersible:	3m / 9.8ft
Vibration Dampened & Shock Proof:	21.2 Grms
EMC / EMI Rating:	N/A
Connector:	DT04-2
Lens:	Polycarbonate
EnvironmentalCoating:	Interpon 810
Bracket Material:	4.5mmSteelPowderCoated

#### **Available Beam Patterns**


#### Narrow Flood Beam

Part No. BLB072025



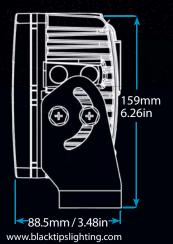
## Flood Beam

Part No. BLB072040



#### Wide Flood Beam

Part No. BLB072060



### Super Wide Flood Beam

Part No. BLB072090

#### Elliptical Beam

Part No. BLB0720E3065

